# Magnetic Circuits

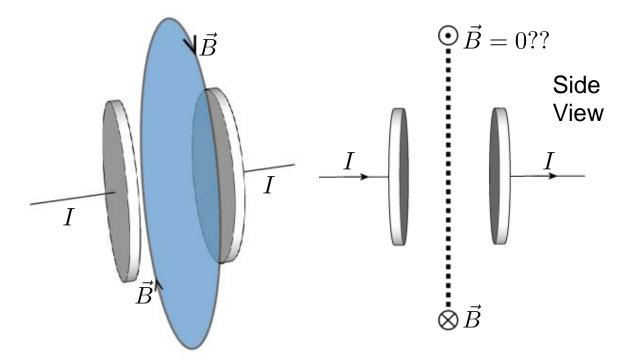
## <u>Outline</u>

- Ampere's Law Revisited
- Review of Last Time: Magnetic Materials
- Magnetic Circuits
- Examples

$$\underbrace{ \begin{array}{c} \underline{Electric \ Fields} \\ \underline{f}_{S} \epsilon_{o} \vec{E} \cdot d\vec{A} = \int_{V} \rho dV \\ = Q_{enclosed} \\ \hline \\ \underline{GAUSS} \\ \hline \\ \underline{GAUS} \\ \underline{GAUSS} \\ \hline \\ \underline{GAUSS} \\ \hline \\ \underline{GAUS} \\ \underline{GAUS}$$

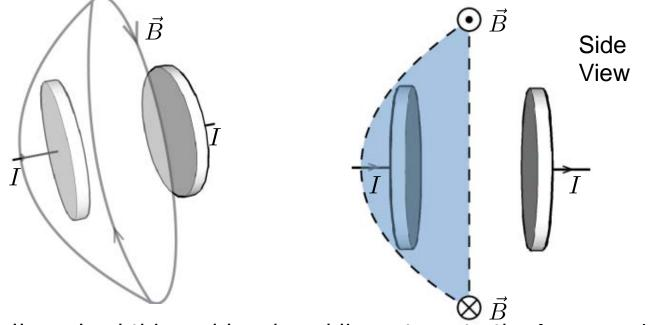
# Ampere's Law Revisited

In the case of the magnetic field we can see that 'our old' Ampere's law can not be the whole story. Here is an example in which current does not gives rise to the magnetic field:



Consider the case of charging up a capacitor C which is connected to very long wires. The charging current is *I*. From the symmetry it is easy to see that an application of Ampere's law will produce *B* fields which go in circles around the wire and whose magnitude is  $B(r) = \mu_0 I/(2\pi r)$ . But there is no charge flow in the gap across the capacitor plates and according to Ampere's law the *B* field in the plane parallel to the capacitor plates and going through the capacitor gap should be zero! This seems unphysical. Ampere's Law Revisited (cont.)

If instead we drew the Amperian surface as sketched below, we would have concluded that *B* in non-zero !



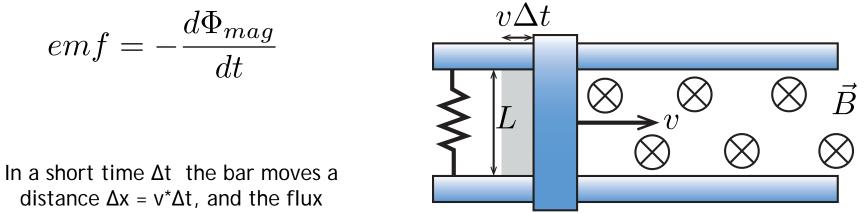
Maxwell resolved this problem by adding a term to the Ampere's Law. In equivalence to Faraday's Law,

the changing electric field can generate the magnetic field:

$$\oint_C \vec{H} \cdot d\vec{l} = \int_S \vec{J} \cdot d\vec{A} + \frac{d}{dt} \int_S \epsilon \vec{E} \cdot d\vec{A} \quad \begin{array}{c} \text{COMPLETE} \\ \text{AMPERE'S LAW} \end{array}$$

#### Faraday's Law and Motional emf

What is the emf over the resistor?



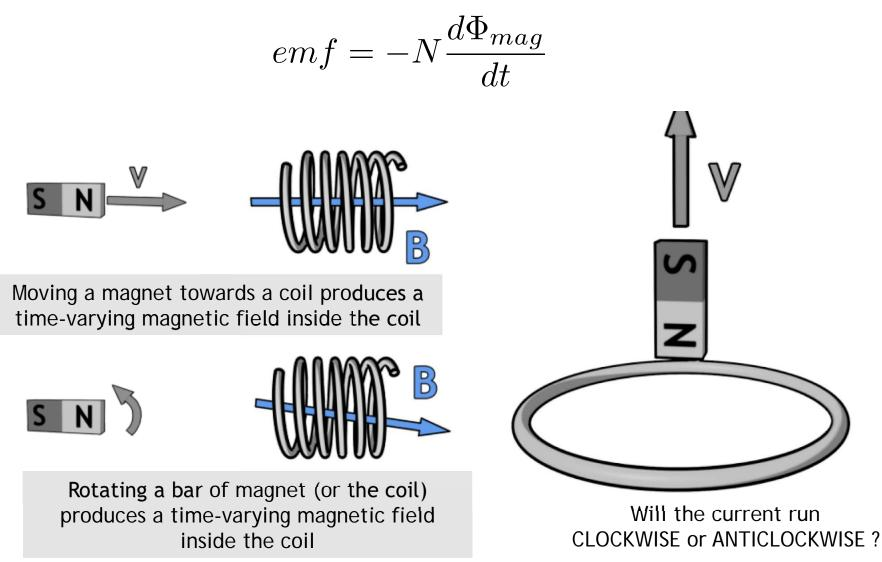
distance  $\Delta x = v^* \Delta t$ , and the flux increases by  $\Delta \Phi_{mag} = B (L v^* \Delta t)$ 

$$emf = \frac{\Delta\Phi_{mag}}{\Delta t} = BLv$$

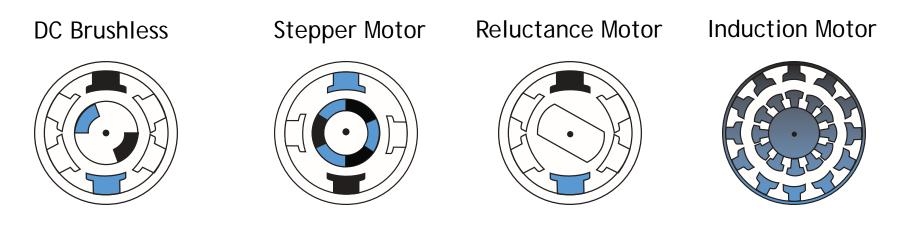
There is an increase in flux through the circuit as the bar of length *L* moves to the right (orthogonal to magnetic field H) at velocity, v.

#### Faraday's Law for a Coil

The induced emf in a coil of N turns is equal to N times the rate of change of the magnetic flux on one loop of the coil.



#### Complex Magnetic Systems



$$\int_{C} \vec{H} \cdot d\vec{l} = I_{enclosed} \qquad \int_{S} \vec{B} \cdot d\vec{A} = 0 \qquad \vec{f} = q \left( \vec{v} \times \vec{B} \right)$$

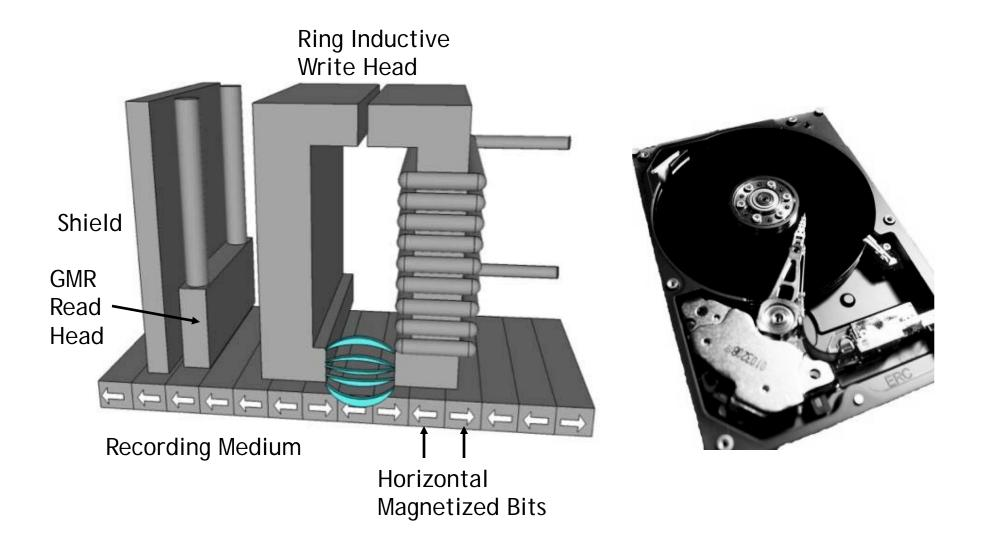
We need better (more powerful) tools...

Magnetic Circuits: Reduce Maxwell to (scalar) circuit problem

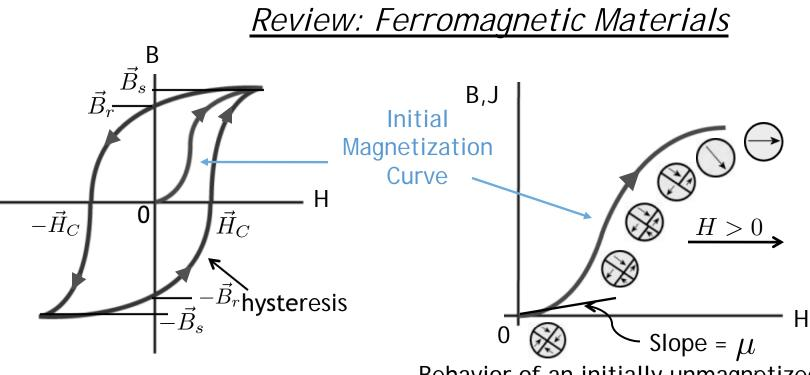
*Energy Method:* Look at change in stored energy to calculate force

Magnetic Flux 
$$\Phi$$
 [Wb] (Webers)  
Magnetic Flux Density  $B$  [Wb/m<sup>2</sup>] = T (Teslas)  
Magnetic Field Intensity  $H$  [Amp-turn/m]  
 $\vec{B} = \mu_o \left(\vec{H} + \vec{M}\right) = \mu_o \left(\vec{H} + \chi_m \vec{H}\right) = \mu_o \mu_r \vec{H}$   
 $\vec{B} = \mu_o \left(\vec{H} + \vec{M}\right) = \mu_o \left(\vec{H} + \chi_m \vec{H}\right) = \mu_o \mu_r \vec{H}$   
 $\vec{Earaday's Law}$   
 $emf = -\frac{d\Phi_{mag}}{dt}$   
 $emf = \oint \vec{E}_{NC} \cdot d\vec{l}$  and  $\Phi_{mag} = \int \vec{B} \cdot \hat{n} d\vec{A}$ 

## Example: Magnetic Write Head



Bit density is limited by how well the field can be localized in write head



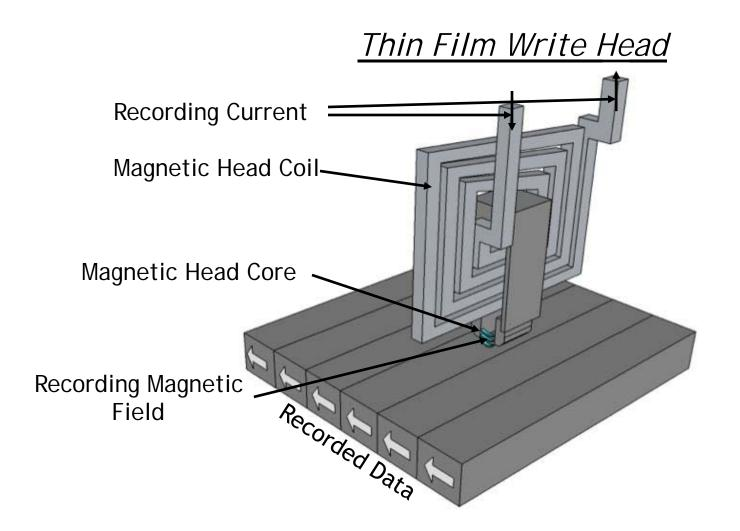
- С
- Hr: coercive magnetic field strength m
- Bs: remanence flux density

B : saturation flux density

Behavior of an initially unmagnetized material.

Domain configuration during several stages of magnetization.

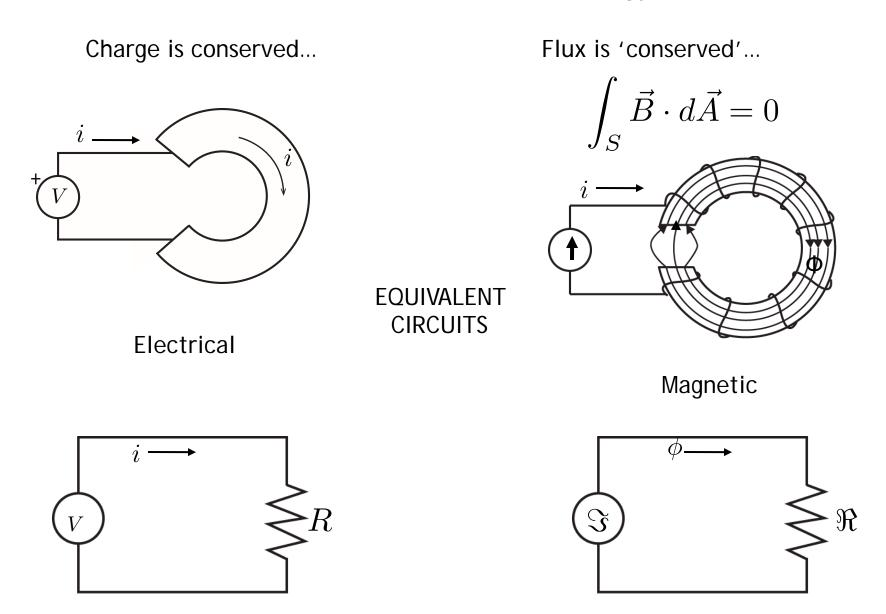
 $\prod_{i \in \mathcal{A}} H \sim i$ 



How do we apply Ampere's Law to this geometry (low symmetry)?

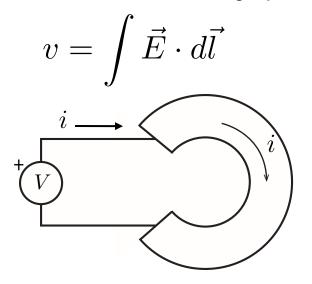
$$\int_C \vec{H} \cdot d\vec{l} = \int_S \vec{J} \cdot d\vec{A}$$

#### Electrical Circuit Analogy

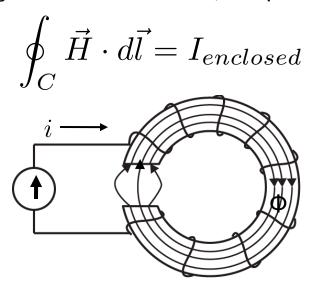


### Electrical Circuit Analogy

Electromotive force (charge push)=

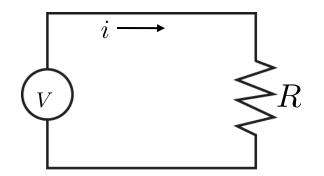


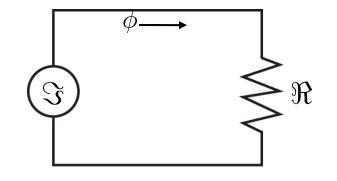
Magneto-motive force (flux push)=



Electrical

Magnetic



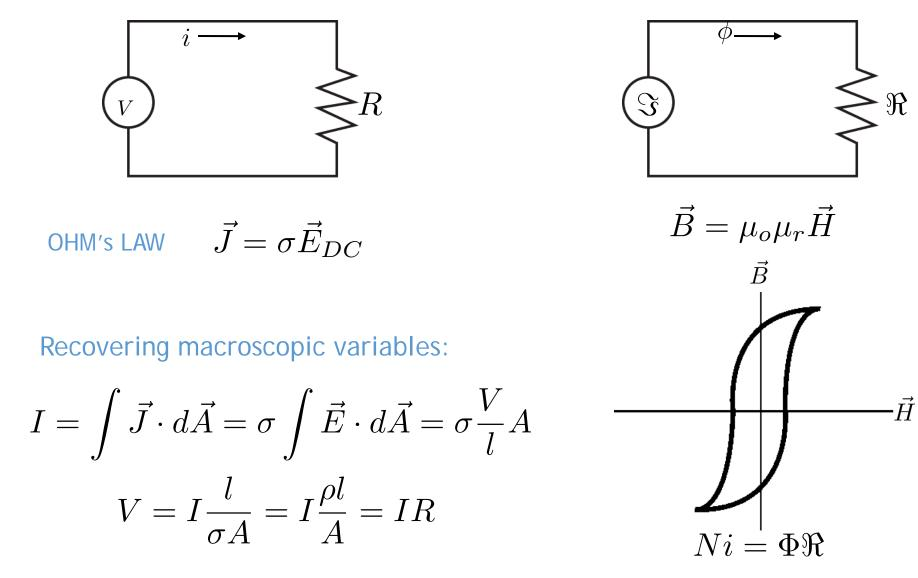


EQUIVALENT

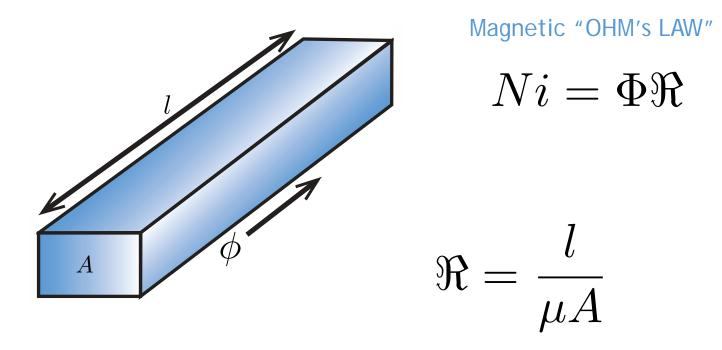
CIRCUITS

#### Electrical Circuit Analogy

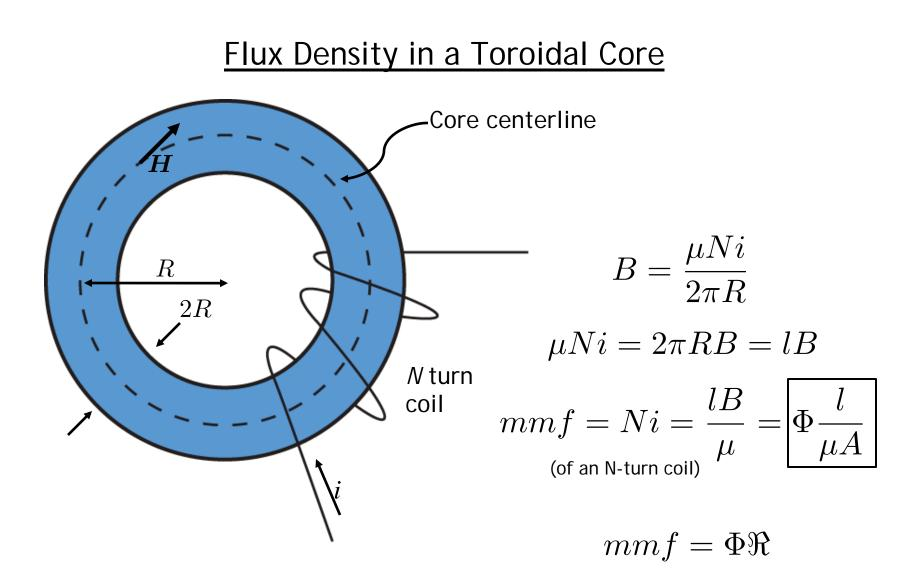
Material properties and geometry determine flow - push relationship



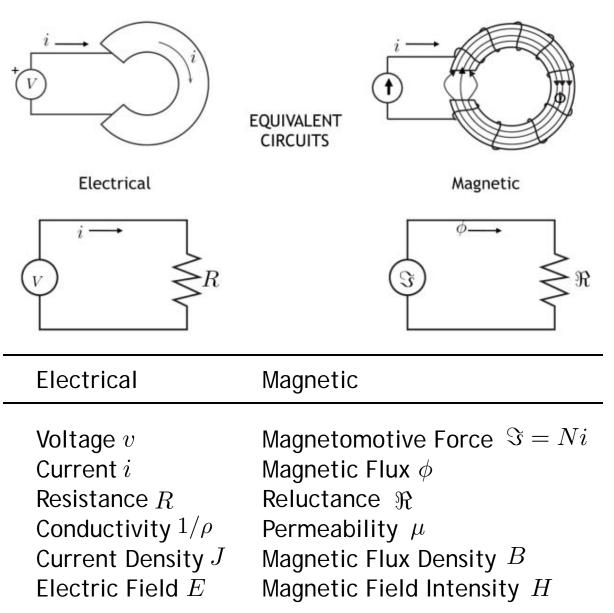
Reluctance of Magnetic Bar

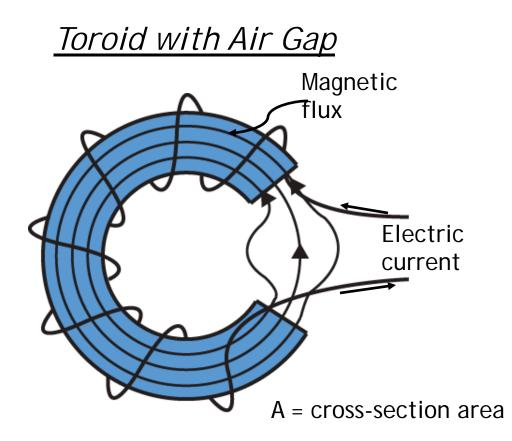


The reluctance  $\mathcal{R}$  of a magnetic path depends on the mean length l, the area A, and the permeability  $\mu$  of the material.



#### <u>Electrical Circuit Analogy</u>

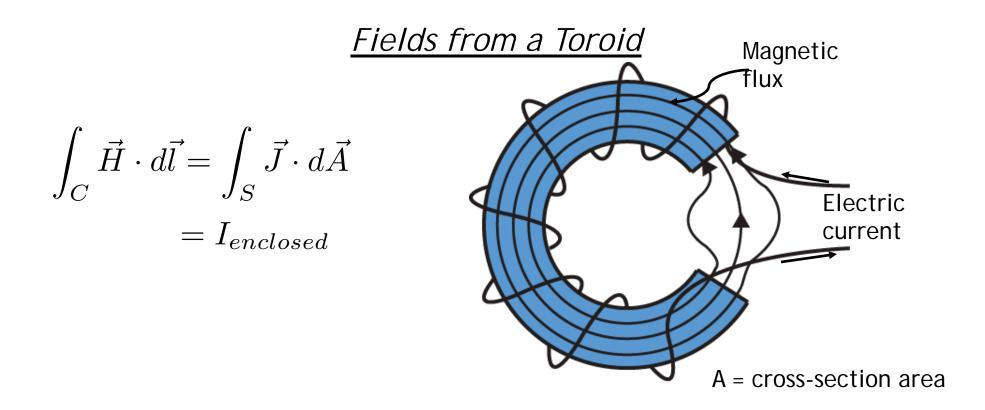


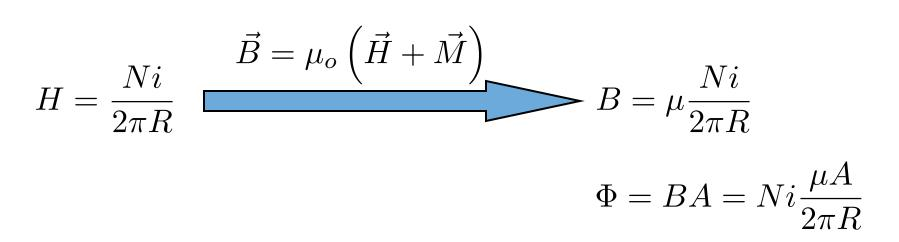


Why is the flux confined mainly to the core?

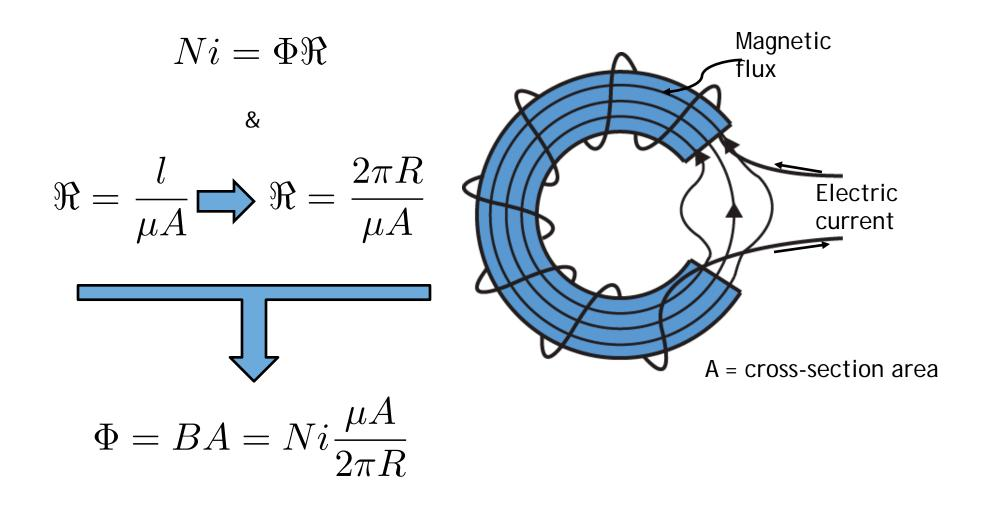
Can the reluctance ever be infinite (magnetic insulator)?

Why does the flux not leak out further in the gap?



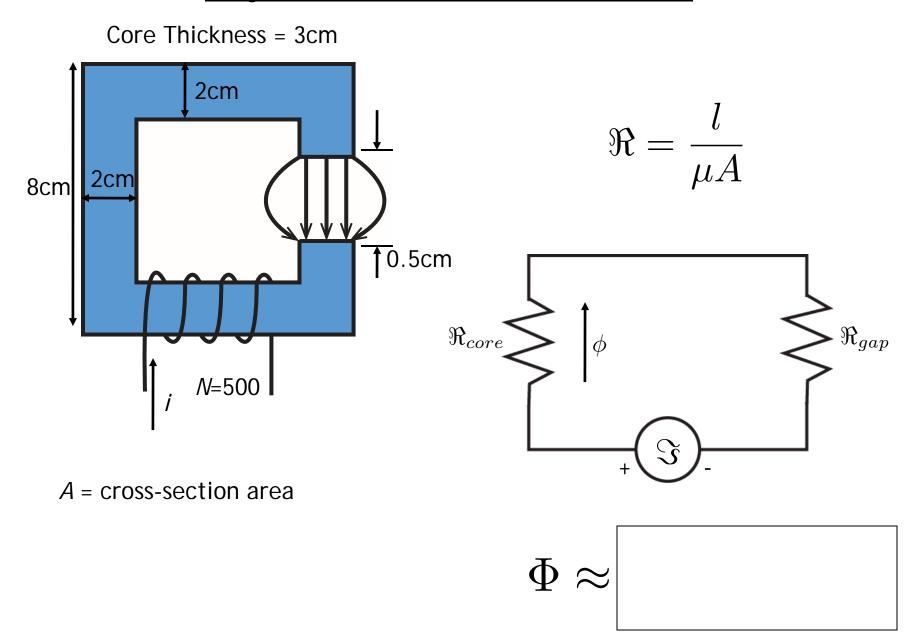


#### Scaling Magnetic Flux

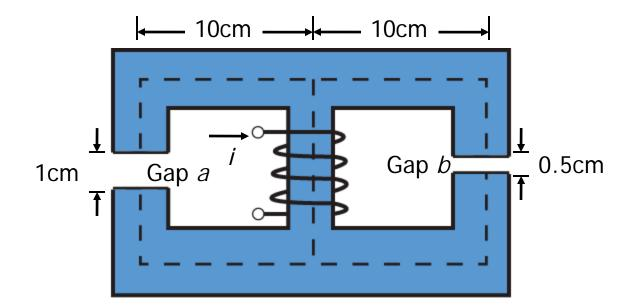


Same answer as Ampere's Law (slide 9)

Magnetic Circuit for 'Write Head'



Parallel Magnetic Circuits

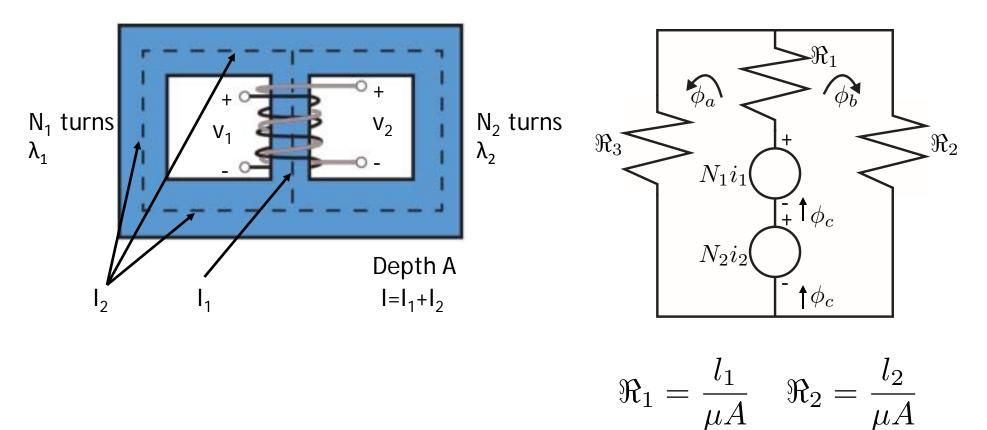


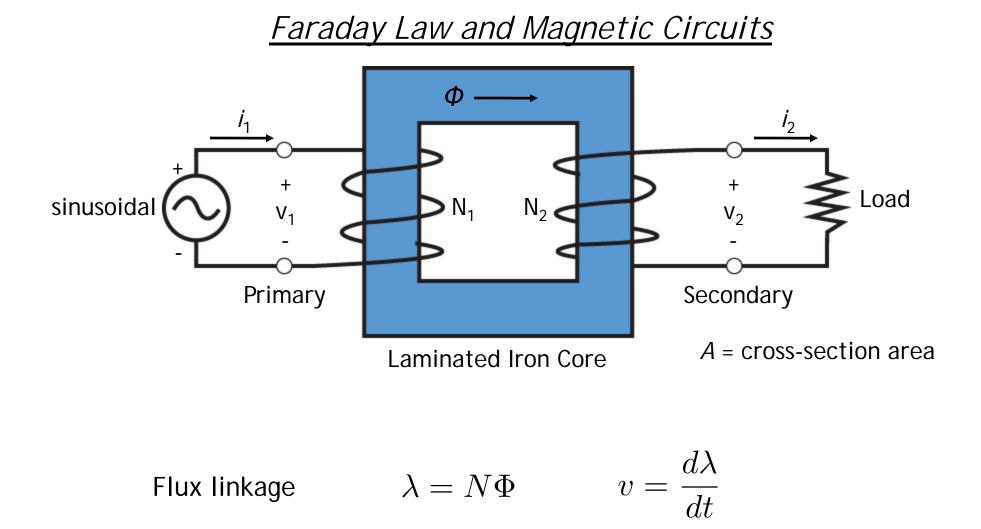
A = cross-section area

#### A Magnetic Circuit with Reluctances in Series and Parallel

"Shell Type" Transformer

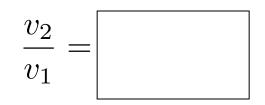
Magnetic Circuit



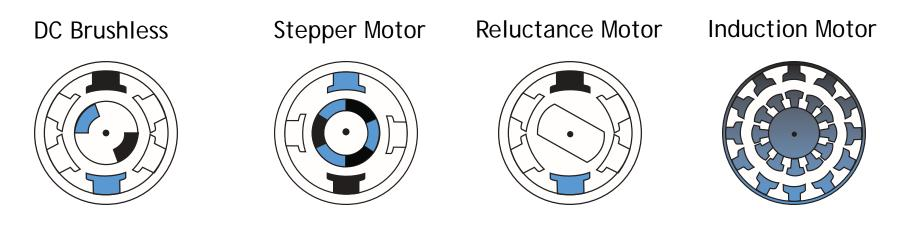


Step 1: Estimate voltage  $v_1$  due to time-varying flux...

Step 2: Estimate voltage v<sub>2</sub> due to time-varying flux...



#### Complex Magnetic Systems



Powerful tools...

Magnetic Circuits: Reduce Maxwell to (scalar) circuit problem

Makes it easy to calculate *B*, *H*,  $\lambda$ 

Energy Method: Look at change in stored energy to calculate force

#### Stored Energy in Inductors

In the absence of mechanical displacement...

$$W_{S} = \int P_{elec}dt = \int ivdt = \int i\frac{d\lambda}{dt} = \int i(\lambda) d\lambda$$

For a linear inductor:

$$i(\lambda) = \frac{\lambda}{L}$$
 Stored energy...  
$$W_S = \int_0^\lambda \frac{\lambda'}{L} d\lambda' = \frac{\lambda^2}{2L}$$

#### Relating Stored Energy to Force

Lets use chain rule ...

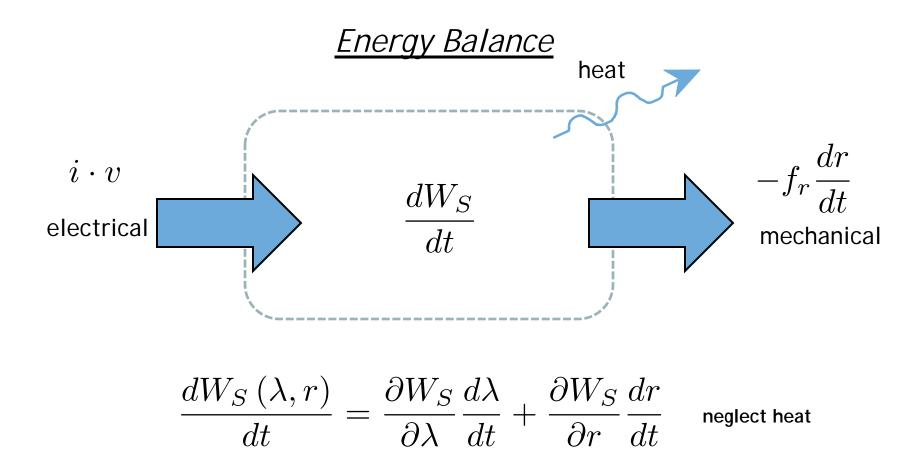
$$\frac{W_S\left(\Phi,r\right)}{dt} = \frac{\partial W_S}{\partial \Phi} \frac{d\Phi}{dt} + \frac{\partial W_S}{\partial r} \frac{dr}{dt}$$

This looks familiar ...

$$\frac{dW_S}{dt} = i \cdot v - f_r \frac{dr}{dt}$$
$$= iL \frac{di}{dt} - f_r \frac{dr}{dt}$$

Comparing similar terms suggests ...

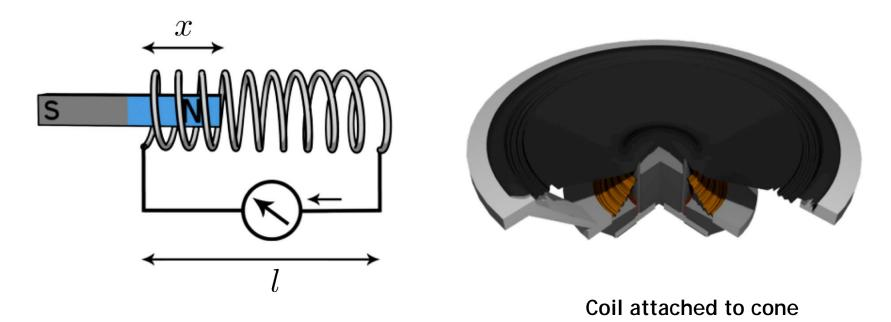
$$f_r = -\frac{\partial W_S}{\partial r}$$



For magnetostatic system,  $d\lambda=0$  no electrical power flow...

$$\frac{dW_S}{dt} = -f_r \frac{dr}{dt}$$

Linear Machines: Solenoid Actuator

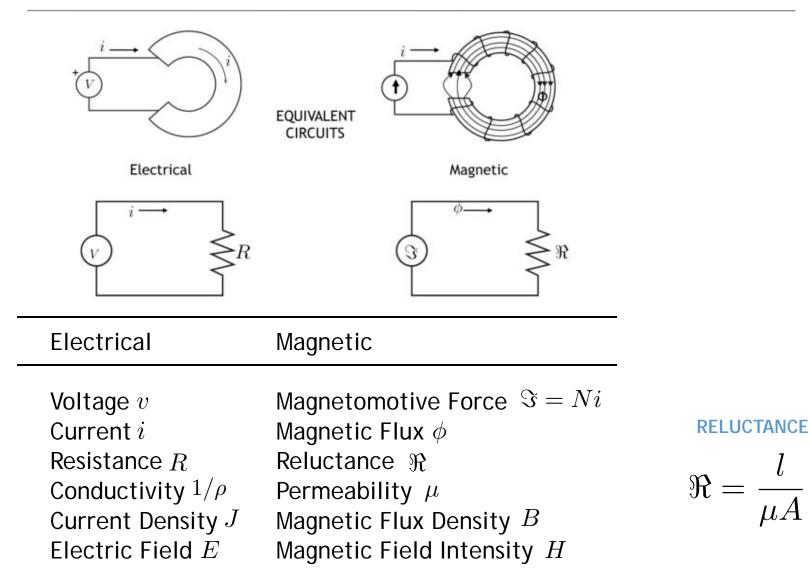


If we can find the stored energy, we can immediately compute the force...

...lets take all the things we know to put this together...

$$f_r = -\frac{\partial W_S}{\partial r}|_{\lambda} \qquad W_S(\lambda, r) = \frac{1}{2}\frac{\lambda^2}{L}$$

# Key takeaways complete ampere's law $\int_C \vec{H} \cdot d\vec{l} = \int_S \vec{J} \cdot d\vec{A} + \frac{d}{dt} \int_S \epsilon \vec{E} \cdot d\vec{A}$



MIT OpenCourseWare http://ocw.mit.edu

6.007 Electromagnetic Energy: From Motors to Lasers Spring 2011

For information about citing these materials or our Terms of Use, visit: <u>http://ocw.mit.edu/terms</u>.