3.155J/6.152J Lecture 1: Introduction

Prof. Martin A. Schmidt Massachusetts Institute of Technology 9/7/2005

Outline

- Introductions
 - Staff
 - You
- Motivation
- Course Organization
 - Handout
- Lab Assignments
- Safety

Tiny Technologies

- A definition which captures two extremes:
 - Miniaturization
 - Making things smaller, often using Integrated Circuit process technologies
 - Atom-level Manipulation/Assembly/Growth
 - Often to achieve a unique material property
 - e.g. Carbon Nanotubes
 - We will focus on the former

The Driver: Microelectronics

Image removed due to copyright restrictions.

www.ibm.com

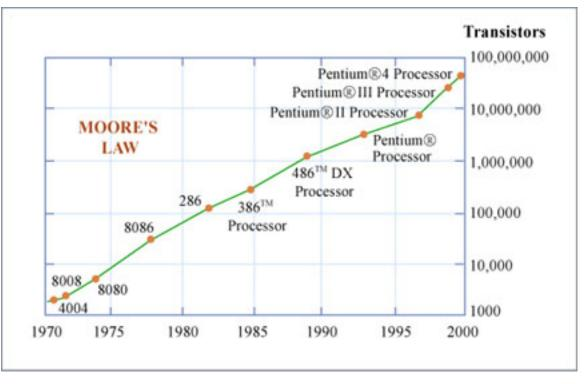


Figure by MIT OCW.

www.intel.com

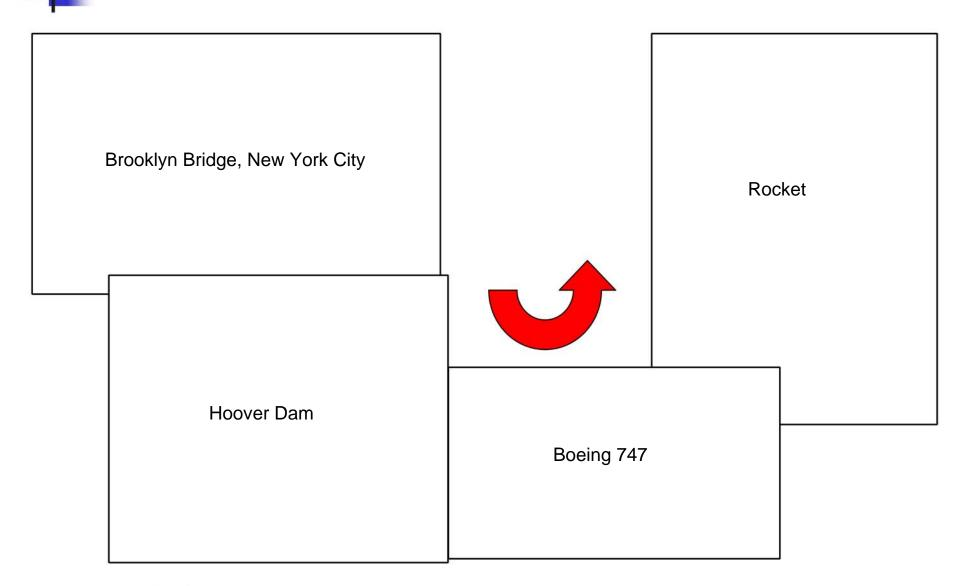
3.155J/6.152J - Lecture 1 FA05

Transistors the size of DNA

Figure removed for copyright reasons.

www.intel.com


Engineering Challenges of the 20th Century: INCREASING SCALE




Engineering Challenges of the 21st Century: DECREASING SCALE

- Portable, Distributed Systems
- Manipulation of Small Things
 - Drugs
 - Biological Cells
 - Biological Matter
 - DNA
 - Proteins
 - Atoms

MIT Tiny Technologies
















Organization

- Pre-Req
- Total overhaul two years ago
 - Spring '03 was trial run
- Three lab modules
 - IC
 - MEMS
 - Microfluidics
- Lecture alignment with labs

Laboratory

Each session is 4 hours (9-1 or 1-5)

- Tuesday, Thursday, Friday
- Groups A,B,C,D,E,F
- Each *lab* is 3 sessions
 - 2 for processing, 1 for testing
- Three labs
 - IC : MOS Capacitor
 - MEMS : Silicon Nitride Nanocantilever
 - Fluids : Micromixer
- Lab report for each lab

Lecture Schedule

- 13 Topical Lectures
 - Oxidation, Diffusion/Implantation, Vacuum Systems, CVD, Sputtering, Evaporation, Lithography, Etching, CMOS, and Advanced Silicon Devices
- 3 Lab Overview Lectures
 - Given in first week of lab
- 3 Lab Report Lectures
 - Given in last week of lab
- Two In-Class Quizzes
- Two Take-Home Quiz / Patents Lectures
- Two Advanced Topic Lectures (Guests)
- Writing Lectures (embedded in other lectures)
- Analog Devices MEMS Fab Tour

Grading

- Quizzes (15% each)
 - Covers 13 Topical Lectures
- Take Home (15%)
 - An Integrated Design Problem
- Lab Reports
 - IC Lab (15% technical, 5% writing)
 - Satisfies CIM
 - MEMS Lab (15%)
 - Fluids Lab (5%) Simplified report
- Homework (10%)
 - Eight written assignments
 - Advanced topic lecture participation counts as 2 homeworks
- Lab Participation (5%)
 - Lab instructor evaluations

Policy for Academic Conduct

Homework

- Collaboration OK, everyone must contribute
- Contributors must be identified
- Take-Home and Quizzes
 - No collaboration
- Lab Reports
 - Each group shares the same data, but...
 - Data reduction, analysis, discussion MUST be done individually
 - Use of old lab reports not permitted

Books, References

- Lecturer will handout notes
- Copies of chapters when appropriate
- Recommended book:
 - Plummer
- Other references

Schedule – 1st Half

Day	Date	Lecturer	Торіс	Lab	Assignments Out	Assignments Due
W	9/7	MAS	Overview/Safety/Lab assignment*		HW1 (IC Process) - MAS	
М	9/12	MAS	IC Lab - Overview	IC-1: Gate oxide/poly		
W	9/14	MAS	Oxidation		HW2 (Oxidation) - MAS	HW1 (IC Process)
М	9/19	:)	Holiday	IC-2: Backside Etch		
W	9/21	RCOH	Diffusion		HW3 (Diffusion) - RCOH	HW2 (Oxidation)
М	9/26	MAS	IC Lab: Testing*	IC-3: Test	IC Lab Report	
W	9/28	RCOH	Diffusion/Implantation			
М	10/3	MAS	MEMS Lab: Overview	MEMS-1: Photolith		HW3 (Diffusion)
W	10/5	RCOH	Vacuum System		HW4 (Vac/CVD) - RCOH	IC Lab Report (in lab)
М	10/10	:)	Columbus Day-Holiday	MEMS-2: KOH etch		
W	10/12	RCOH	CVD			
М	10/17	MAS	MEMS Lab: Testing*	MEMS-3: Test	MEMS Lab Report	HW4 (Vac/CVD)
W	10/19	Staff	Quiz 1: Through CVD			
М	10/24	MAS	Fluids Lab: Overview	Fluids-1: Photolith		
W	10/26	RCOH	Sputtering		HW5 (Sput/Evap) - RCOH	IC Lab Report-Resubmit
М	10/31	RCOH	Evaporation	Fluids-2: Molding		

Schedule – 2nd Half

М	10/24	MAS	Fluids Lab: Overview	Fluids-1: Photolith		
W	10/26	RCOH	Sputtering		HW5 (Sput/Evap) - RCOH	IC Lab Report-Resubmit
Μ	10/31	RCOH	Evaporation	Fluids-2: Molding		
W	11/2	MAS	Lithography*		HW6 (Litho) - MAS	HW5 (Sput/Evap)
Μ	11/7	MAS	Lithography, Soft Lithography	No Lab (Veterans Da	y)	
W	11/9	RCOH	Etching (wet)		HW7 (Etching) - RCOH	MEMS Lab Report
Μ	11/14	MAS	Fluids Lab: Testing	Fluids-3: Test	Fluids Lab Report	HW6 (Litho)
W	11/16	RCOH	Etching (dry)			
Μ	11/21	MAS	CMOS	No Lab	HW8 (CMOS) - MAS	HW7 (Etching)
W	11/23	MAS	Advanced Silicon Devices			
Μ	11/28	MAS	Take Home Introduction / Patents	No Lab	Take Home Exam	HW8 (CMOS)
W	11/30	Staff	Quiz 2: Through Adv.Si.Dev.			
М	12/5	Guest	Take Home Discussion	No Lab		
W	12/7	Guest	Advanced Topics			Fluids Lab Report
М	12/12	Guest	Advanced Topics	No Lab		
W	12/14		Analog Devices Fab Tour			Take Home Quiz

Lab Assignments

Safety

- Sleep
 - Better safe than sorry
- Be responsible
- Ask questions
- Respect but don't fear
 - No injuries in the history of the class