### Burlington Resources Canada-MIT Alliance

By: Chen-Wen Huang & David Miller

### **Client: Burlington Resources Canada**



- BRC is headquartered in Calgary with a staff of 700 employees. It is one of the major producers in the Western Canadian Sedimentary Basin, which provides about 15% of North America's natural gas.
- Major acquisition in 01 and 02, 800 wells planned for 03, and 5%~8% growth rate target.
- The basin is maturing, which means declining reserve. Yet profitability is still healthy due to high gas prices and improving technology
- Q: proactive measures that can help them weather possible limitation to growth in the near future

(Courtesy of Burlington Company. Used with permission.)

### **Our Contacts**

#### The People

- George: Consultant and system dynamicist
- Roy: Manager, Reserves
- Jeff: Head of Planning
- Colleen: Commercial Analyst
- Rob: Head of Engineering
- Tom: Management Team

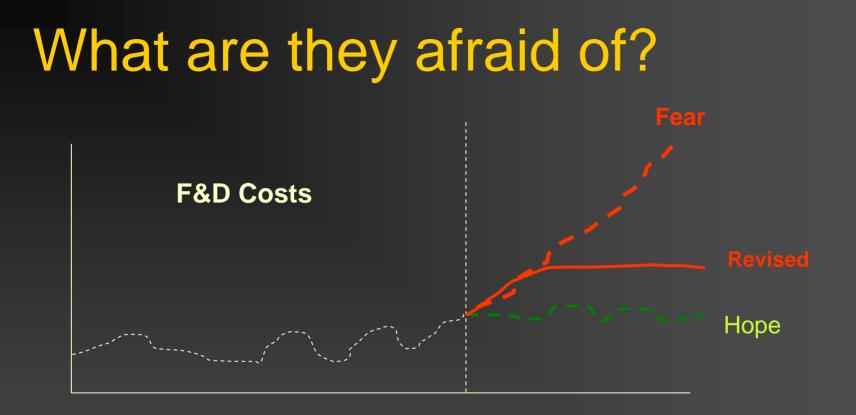
#### The Process

Weekly conference call, along with web-based conferencing

The Most Valuable Pieces of Information BRC walks away with:

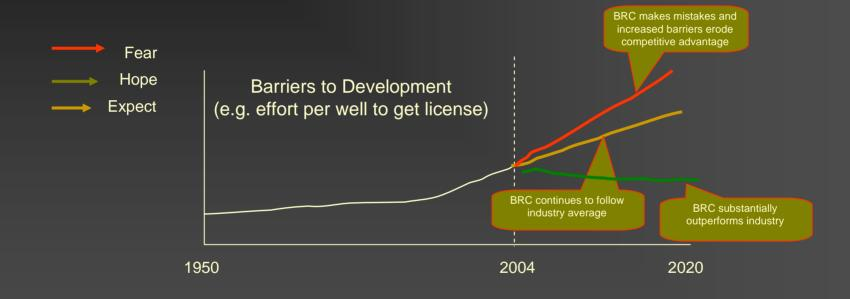
To increase the number of licenses for drilling, you need to apply for fewer licenses.

The more months of inventory you try to create, the fewer resources you need to do so.



"Don't see fear really happening ... WCSB still has 'a sh\*tload' of gas economically recoverable (90 Trillion Cubic Ft).

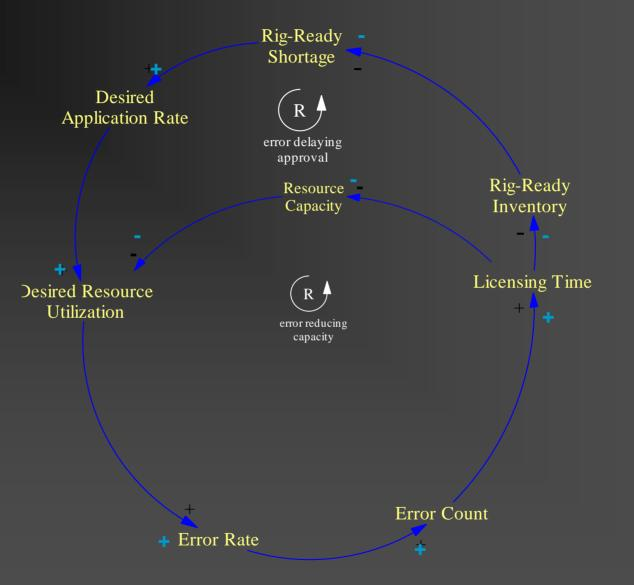
# But, how hard will it be to obtain licenses to drill?



### More or Better?

- Burlington has \$15+ Million to invest in "improvement activities"
  - Where/how to invest it?
- Choices:
  - Opportunity Development -> greater inventory of potential sites ready for license application
  - Process Improvement 
     → better internal process for license application
- Which would lead to lower Barrier to Development? (reduced effort per well to receive license)

#### Loop Description of the Problem



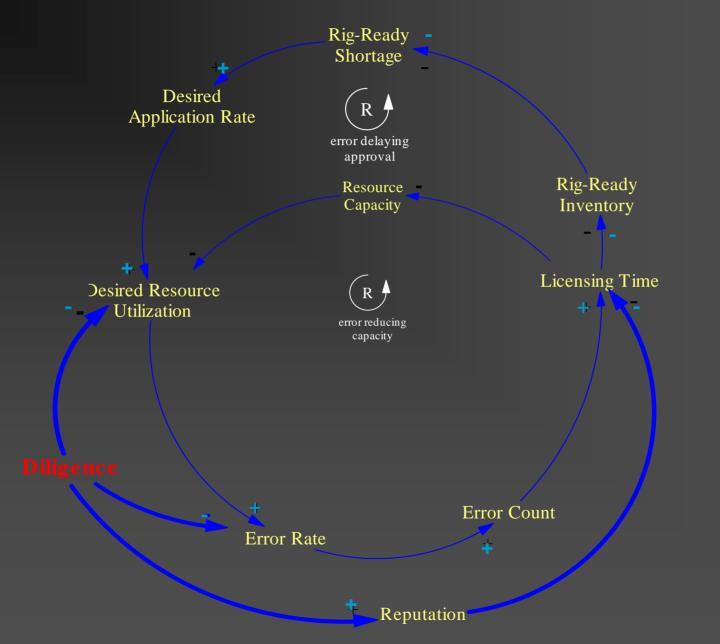
### Policy lever: 'Diligence'

### First discussed in detail during 6<sup>th</sup> week

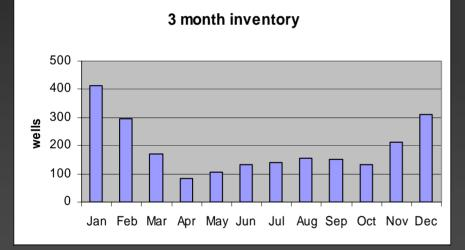
- "Each non-diligence increases enforcement regulation"
- "As you exceed company's capacity, errors increase"

'Diligence' is about quality over quantity
Taking more time to do environmental studies
Working slower, but better

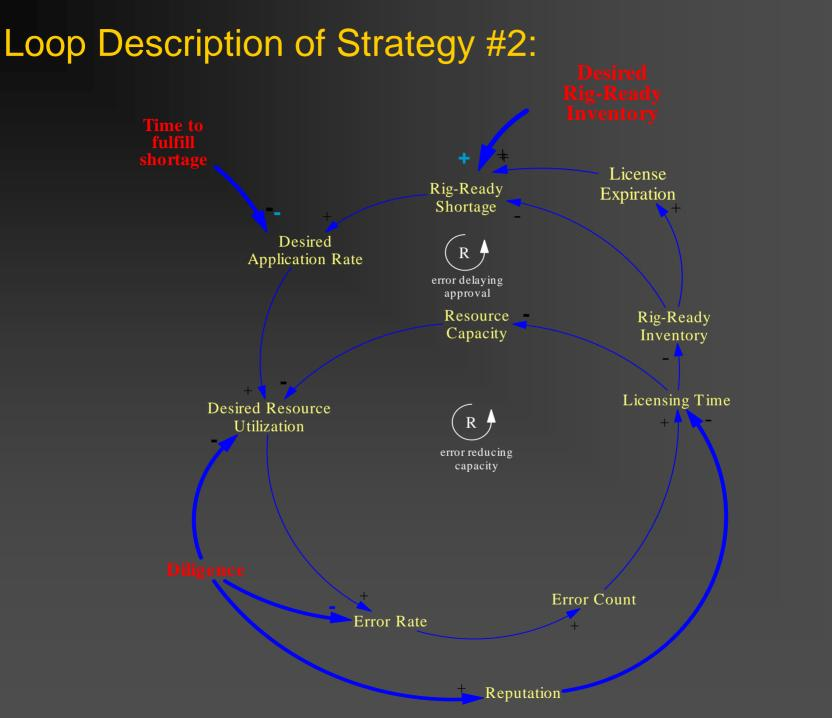
#### Loop Description of Strategy #1:



### Seasonality in Drilling Schedule



The number of wells drilled depends strongly on season. (ground condition, soil condition, environmental regulations) This translates to fluctuation in the Rig-**Ready Inventory** 



### BRC Takes the Advice to Heart:

 "Never, ever, ever decrease your diligence, esp. when under pressure"

"Appropriate for licensing group to have rules oriented culture"

"Have to be very cognizant of forward look to get inventory where you want it"

"I want to go show this to x in service"

### **Consulting Process:**

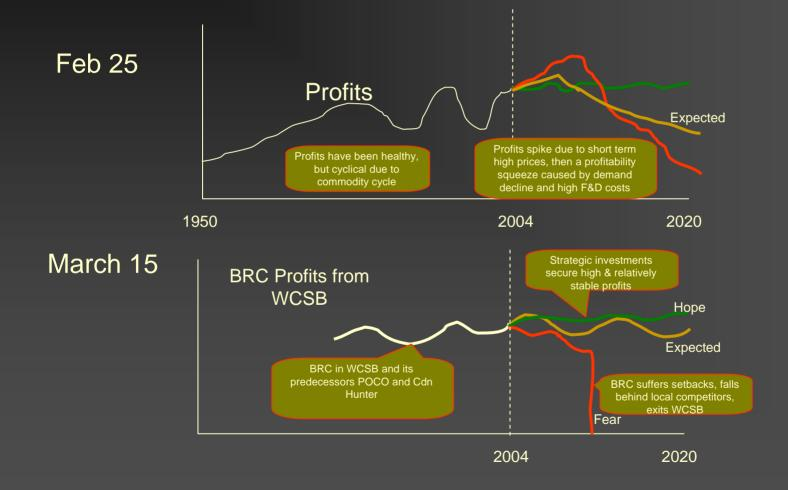
Standard Method Standard Method Standard Method Standard Method Standard Method Standard Method Standard Method

Standard Method Standard Method Standard Method Standard Method Standard Method Standard Method Standard Method

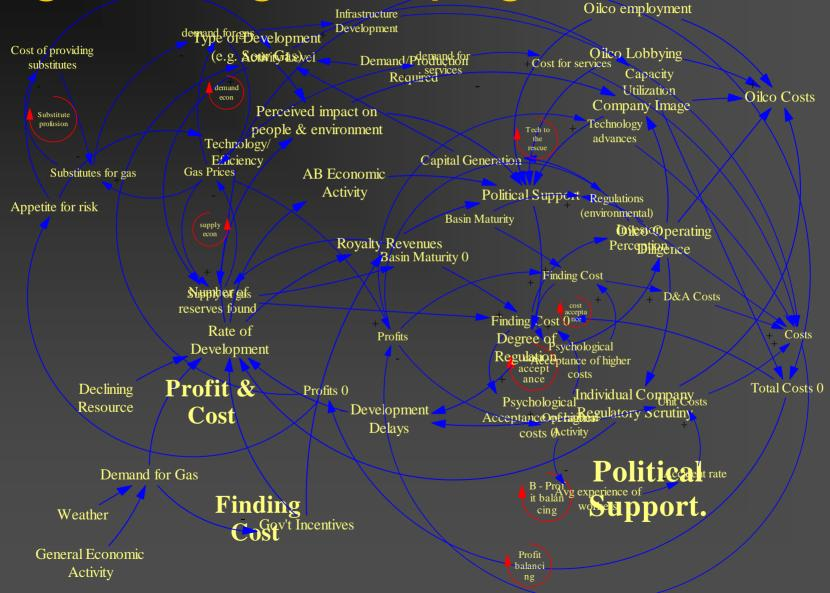
- Reserve Distribution (over time) •
- **Oil Company Profits** •
- **Commodity Price** •
- **Production Decline** •
- Royalties •
- Drilling cost per meter •
- **Completion Technologies** •
- Drilling Technology •
- Seismic Technique •
- Visualization Technologies •
- Proven Reserves •
- Drilling Rig Availability •
- Gas Storage Potential •
- **Transportation Cost** .
- **Pipeline Capacity**
- Infrastructure Cost over time .
- Infrastructure Density
- **Environmental Considerations**
- **Public Opinion** •
- Access Difficulty
- Approval Time
- Price of byproducts
- Kyoto
- Federal & Provincial Politics
- Carbon Taxes
- Tax incentives
- Alternate Methane Sources .
- US/Can Frchar
- US Protect sm
- Dem n. for Matural Gas
- Season lity
- Cost of Substitutes
- Geographical Distribution of remote reserves
- Concentration of mineral rights
- Industry concentration
- Area concentration
- Explore vs.. Harvest mentality
- Rate of Acquisition
- Finding & Development Cost
- Cost of LNG

- Capital Stock turnover
- **Climate Change**
- Market perception
- Skilled labour supply
- Public Opinion (for investment)
- Resources for R&D
- **Resources for Marketing**
- Resources for.....
- ariables. Regulatory overhead (&oversight)
- Terrorism
- Alternate Energy supply & cost
- Non-hydrocarbon energy sources
- Conservationism
- Price volatility
- Deregulation
- Basin connective
- Switch g Cost
- D ven io, of Natural Gas from Market to Oil Production Energy Efficiency Technologies
- Aublic expectation of comfort
- Geopolitical forces
- Cost of Mineral Rights
- Cost of finding reserves vs. buying companies
- Barriers to Development
- **Global Impact**
- Cost of Steel
- than en Cost of waste disposal
  - Water Consumption
  - Process Efficiency
  - General & Administrative Costs
  - Share Price
  - Cost of Capital
  - Company Revenue
  - **Company Profit**
  - ROCE
  - Corporate Structure
  - Nationalism
  - Security of Supply
  - Market share of Natural Gas for Energy vs.. Petrochem feedstock
  - **Fuel Switching**

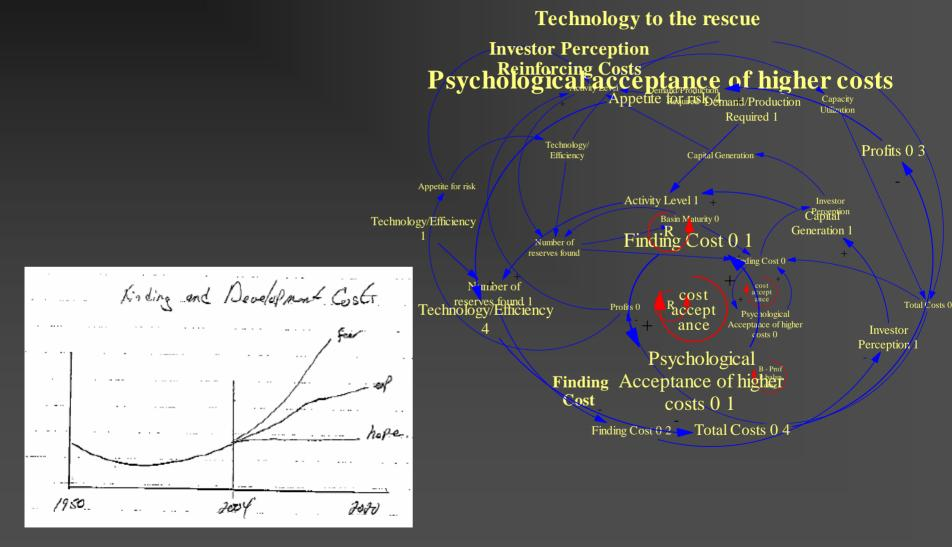
## The Ever-Evolving Reference Mode—modification made after tracing the causal loops constructed



### Big Servings of Spaghetti !!!

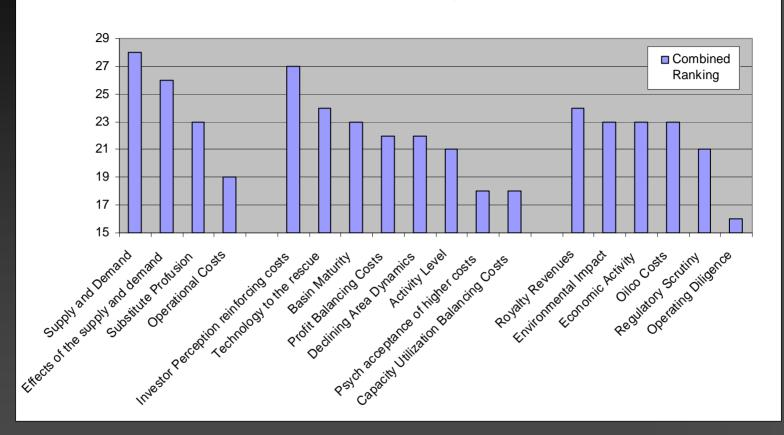


#### Homemade Remedy to Complexity—Rank the Importance of the Sub-Loops Bringing the Clients Back to Focus



Reference Mode	Sub-Loop	George	Roy	Jeff	Rating
Profits & Costs	Supply and Demand	10	9	9	28
Profits & Costs	Effects of the supply and demand	8	9	9	26
Profits & Costs	Substitute Profusion	8	7	8	23
Profits & Costs	Operational Costs	6	6	7	19
Finding Costs	Investor Perception reinforcing costs	5	8	5	27
Finding Costs	Technology to the rescue	7	10	10	24
Finding Costs	Basin Maturity	7	5	6	23
Finding Costs	Profit Balancing Costs	6	8	8	22
Finding Costs	Declining Area Dynamics	9	6	8	22
Finding Costs	Activity Level	8	9	7	21
Finding Costs	Psych acceptance of higher costs	9	7	5	18
Finding Costs	Capacity Utilization Balancing Costs	7	7	8	18
Political Support	Royalty Revenues	8	8	7	24
Political Support	Environmental Impact	8	9	6	23
Political Support	Economic Activity	7	7	10	23
Political Support	Oilco Costs	6	5	5	23
Political Support	Regulatory Scrutiny	6	8	7	21
Political Support	Operating Diligence	8	7	8	16

#### **Sub-Loop Rankings**



It became clear that our clients had their focus on factors which they could not control; this brought everyone's attention back to relevant AND controllable policy levers against errors !!! We Learned from the Client Reception of the Different Generations of Models that...

 Model need not reflect operational details of client. In fact, our clients resisted model version
 1.0 initially due to too much operational detail.

At the end, we had to remind the clients that the model is not reality and should not be used to generate magical numbers for policy-making.



#### It's hard letting go of our baby at the end!

### Last but not Least...

*"I would like your mailing addresses so we can send you a small token of appreciation."* 

-George Coppus May 12<sup>th</sup>, 2004