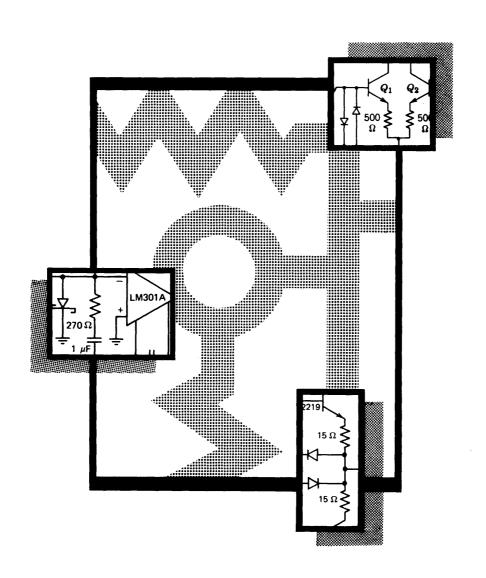
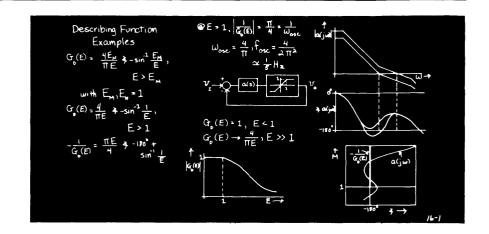
## Functions 16 **Describing**

(continued)

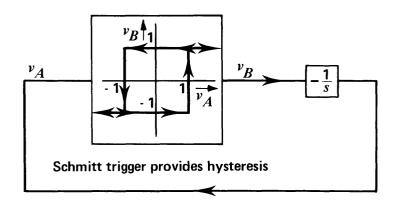




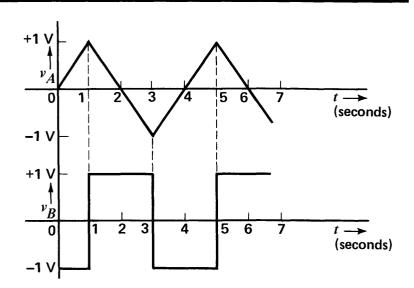
Blackboard 16.1



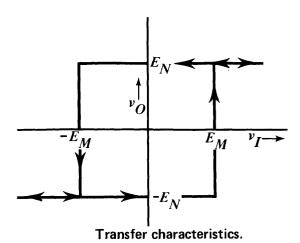
Viewgraph 16.1



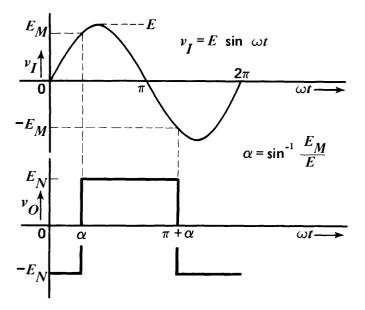
Viewgraph 16.2



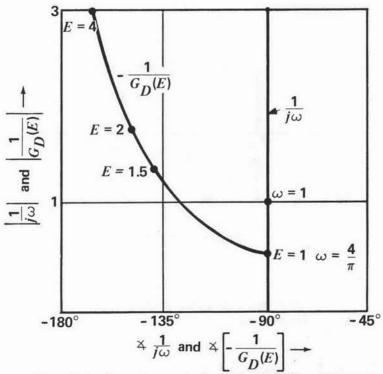
Viewgraph 16.3



Input and output waveforms for sinusoidal excitation.




## Viewgraph 16.4



Describing-function analysis of the function generator.

## Demonstration Photograph 16.1 Function generator



This lecture continues examples of describing-function analysis. The method is used to predict the operation of an oscillator formed by combining an integrator with a Schmitt trigger. Reasonable agreement with the exact solution is obtained even though the conditions assumed for describing-function analysis are not particularly well satisfied by this system.

**Comments** 

We also see an example of a system where relative stability is a function of signal levels.

Material covered in connection with Lecture 15 provides the necessary background for this lecture.

Reading

Problem

**Problem 16.1 (P6.8)** 

MIT OpenCourseWare http://ocw.mit.edu

RES.6-010 Electronic Feedback Systems Spring 2013

For information about citing these materials or our Terms of Use, visit: http://ocw.mit.edu/terms.